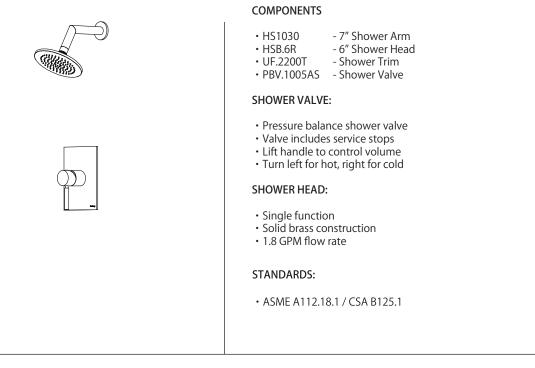




# 100.3050 | Single Output Shower W/ Shower Head & Arm



See individual component specification sheets on following pages for further details.

Legislation Compliance

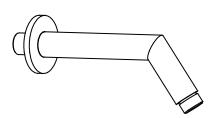






**Universal Fixtures**<sup>™</sup>

# HS1030 | Round Shower Arm



#### SPECIFICATIONS:

- Solid Brass Shower Arm
- With Brass Flange

FAST SHIP FINISHES :

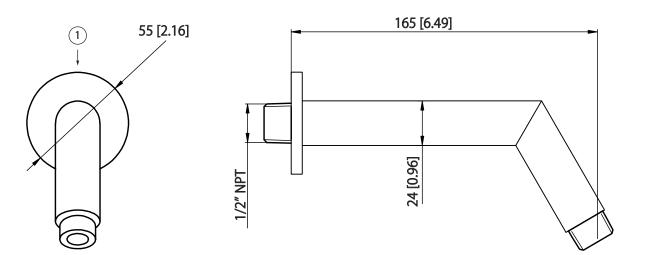
Chrome - HS1030CP / Brushed Nickel - HS1030BN

Legislation Compliance

ZeroDrip Technology



**Technical Diagram** 



**Part Number Guide:** 

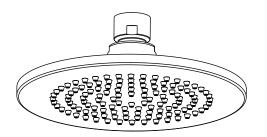
1 Flange - HS1030-1253CP - Chrome HS1030-1253BN - Brushed Nickel







# HSB.6R | 6" Brass Shower Head



## SPECIFICATIONS:

- Solid Brass Shower Head
- Scrub rubber nozzles to easily clean water sediment
- 1.8 GPM Flow Rate
- 123 Nozzles
- Use with HS1030 Shower Arm

Legislation Compliance

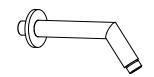


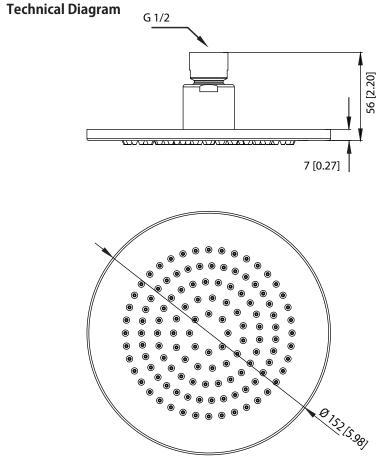
ZeroDrip Technology



MATCHING SHOWER ARMS:

1) HS1030





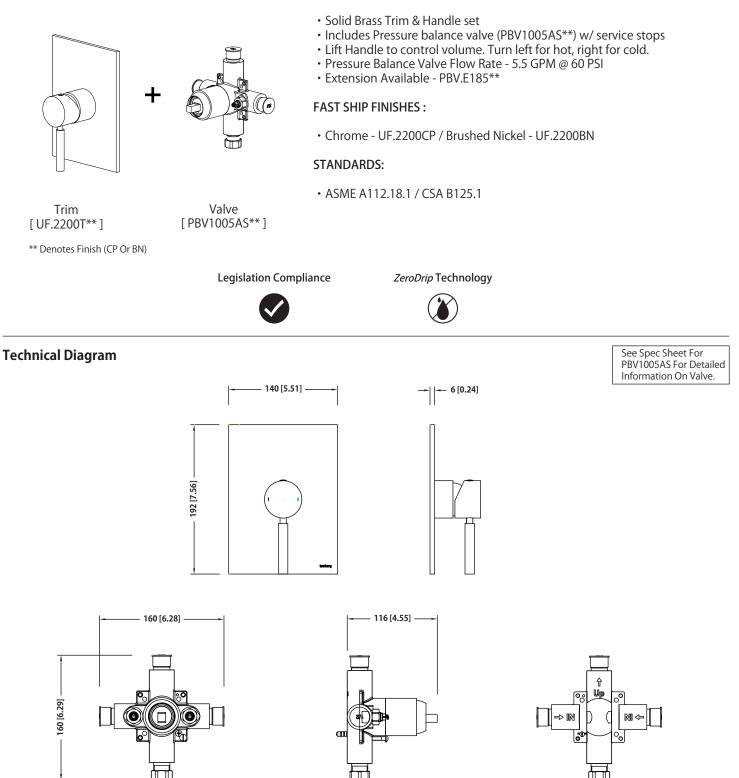




UPC

# UF.2200 | 1-Way Shower Trim Set With Pressure Balance Valve





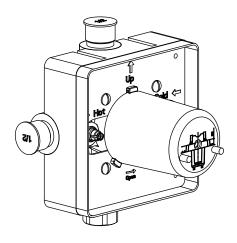




# **Universal Fixtures**<sup>™</sup>

UPC

# PBV1005AS | Single Control Pressure Balance Valve Page 1 of 2



## SPECIFICATIONS:

- Lift Handle to control volume. Turn left for hot, right for cold.
- Pressure Balance Valve Flow Rate 5.5 GPM @ 60 PSI

#### FAST SHIP FINISHES :

Chrome - PBV1005ASCP / Brushed Nickel - PBV1005ASBN

### STANDARDS:

• ASME A112.18.1 / CSA B125.1

#### WARRANTY:

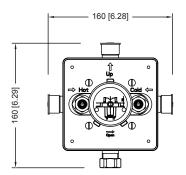
• Limited lifetime warranty to the original consumer purchaser against finish and workmanship

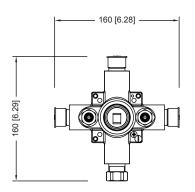
Legislation Compliance

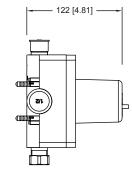


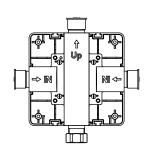


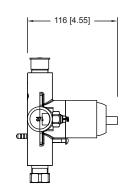
## **Technical Diagram**

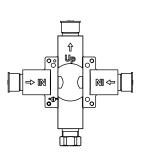














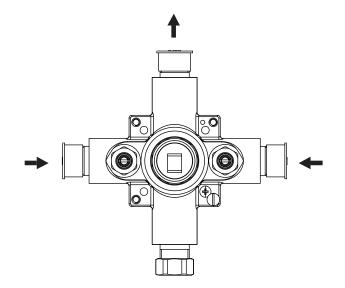




UPC

# PBV1005AS | Single Control Pressure Balance Valve Page 2 of 2

## Water Flow Diagram



#### **Extension Kits**

(a) Temperature Handle Extension - PBV.E185CP - Chrome PBV.E185BN - Brushed Nickel